

Auscap Long Short Australian Equities Fund Newsletter – February 2019

Fund Performance*

Period	Auscap	All Ords
January 2019	0.9%	4.0%
Financial Year To Date	(15.0%)	(3.6%)
Since Inception	153.8%	69.7%
Annualised Returns	16.3%	9.0%

Portfolio Commentary

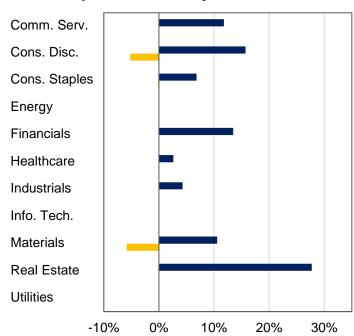
The Fund returned 0.9% net of fees during January 2019. This compares with the All Ordinaries Accumulation Index return of 4.0%. Average gross capital employed by the Fund was 93.1% long and 11.2% short. Average net exposure over the month was 81.9%. Over the month the Fund had on average 32 long positions and 6 short positions. The Fund's biggest stock exposures at month end were spread across the communication services, consumer, financials, materials and real estate sectors.

The Fund's long positions delivered a positive contribution to returns. This was partially offset by its short positions which were a small drag on performance over the month. The largest positive contributors were from the Fund's holdings in communication services and financials companies. Short positions in companies in the materials and consumer discretionary sectors negatively impacted performance.

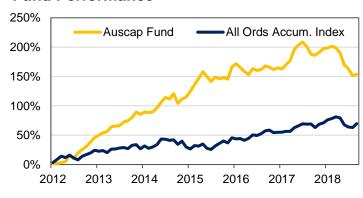
Fund Exposures

January 2019 Average	% NAV	Positions
Gross Long	93.1%	32
Gross Short	11.2%	6
Gross Total	104.3%	38
Net / Beta Adjusted Net	81.9%	65.0%

Sector Exposure - January 2019



Fund Performance*



Top 10 Investments[^]

Adelaide Brighton	JB Hi-Fi
Blackmores	Mineral Resources
Centuria Metropolitan REIT	Macquarie Group
CYBG	Nine Entertainment
GDI Property Group	Stockland

^{*} Performance figures are calculated for the lead series net of all fees and expenses assuming the reinvestment of all distributions. Past performance is not a reliable indicator of future performance.

[^] Top 10 long investments in alphabetical order as at 31 January 2019.

Newsletter – February 2019

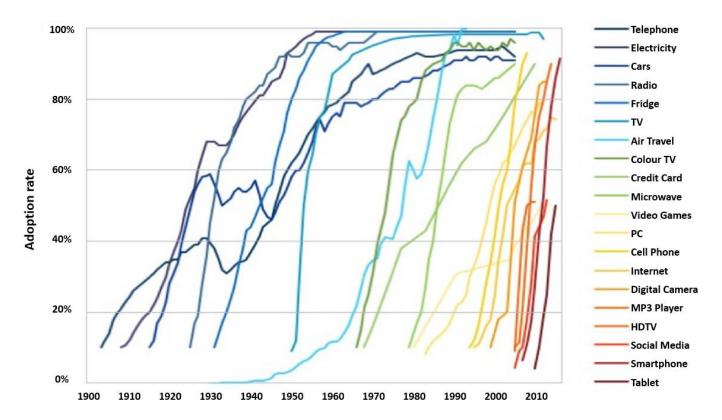


A Value Investor's Perspective On Digital Disruption

"Digital disruption" has been a catch-cry for new technology companies that are challenging established and traditional business models. Investors often think of digital disruption as the world of growth and momentum investing, of companies in exciting developing industries and of the lofty valuations these businesses frequently attract. It is not seen as the realm of the value manager, who relies on traditional valuation techniques and would see valuations justified on the basis of a "revenue multiple" or with reference to "total addressable market" as bearing striking similarity to the "revenue to eyeballs" metrics used in the heady days of the dot-com boom. However, a grasp of the "digital disruption" concept is crucial for a traditional value investor. Understanding broadly how disruption works, what opportunities there are to take advantage of any disruption that is taking place and what makes an incumbent business model defensible in such circumstances are all critical elements in managing an investment portfolio and any risks to a portfolio from potential disruption.

As part of our investment process we assess the likelihood of potential disruption to the businesses we invest in. Businesses get sold off heavily on the fear of disruption for the simple reason that, in today's world, new technology can displace traditional business models in very short time frames. In fact, as demonstrated by the chart below, the speed with which new technologies are adopted en masse has shortened considerably over the last century.

US Technology Adoption Rates, 1900 to Present



Source: BlackRock, Asymco, Tony Seba

The adoption of new technologies is not linear but instead typically follows an "S-Curve". This is because early iterations of new technologies are often not sufficiently compelling, cheap or scalable to drive mass market adoption and initially there might be a lack of supporting infrastructure. Over time successful products reach a tipping point after which uptake increases exponentially. The tablets we now frequently use can be traced back to the Linus Write-Top of 1987, the GRiDPad of 1989 and Apple's own Newton MessagePad in 1993. But for a variety of reasons widespread adoption of tablets did not occur until decades later. With accelerated technological growth and more efficient supply chains, S-Curves have steepened.

Newsletter – February 2019



It is worth noting that insiders in incumbent companies often have a poor record of predicting the success of disruptive threats. Former Microsoft CEO Steve Ballmer infamously predicted in 2007 that "there's no chance that the iPhone is going to get any significant market share". Similarly, former Blockbuster CEO Jim Keyes concluded in 2007 that Netflix was not "even on the radar screen in terms of competition". Management complacency to disruptive threats can be a red flag.

However, investors also appear to have an observable bias in favour of assuming successful disruption. There are many times when investors assume that the incumbent will not succeed in repelling the threat, in transforming their own business and improving their competitive position. In the domestic market, there is an assumption that online retailers will disrupt their traditional bricks and mortar peers. Yet we find an increasing amount of evidence to suggest that, following significant investment into technology and online capability, many of the traditional retailers are leading the way in developing a strong digital offering as part of a powerful omnichannel strategy. The natural advantages of incumbency, including existing relationships with a large customer base and a wide product and service offering, can be ignored by investors. The presumption that these businesses will be displaced by disruption can present an opportunity, especially when a strong and growing business is sold down to highly attractive prices.

For the disruptors, it is worth noting that there is no guarantee that the company which invents a new technology will be the one to capture the value from the development. Facebook did not invent the social network. Alphabet (owner of Google) did not invent the search engine. But both have capitalised on these technological breakthroughs to become the leaders in their respective fields. Trying to pick an early winner amongst possible "disruptors" can be very difficult. Paying a lofty price based on the assumption that a company will emerge as the winner can be fraught with danger.

The success of a disruptor is also often reliant on the complacency of an incumbent. When incumbent management are focused on protecting their existing high margin business and short term profitability, at the expense of customer satisfaction and long term viability, they run the risk of destroying significant shareholder value. This happens despite incumbents often having far more resources to innovate than disruptors. As Harvard Business School Professor Clayton Christensen points out, disruptive innovation often comes down to "a marketing challenge, not a technological one." For example, it is easy to forget that Kodak invented the digital camera in 1975.

As a value manager we would always be concerned about a management team that was dismissive of a viable threat to their business model. Conversely, where management teams are responsive and heavily investing to compete in a changing landscape, we find that the natural resource advantage of the existing players is often discounted more than it should be. Disruption is not a foregone conclusion. There are plenty of examples of incumbents thriving in the face of new competitive threats and potentially disruptive technologies. These are the companies that are investing for the future and adapting to a changing landscape. We are cognisant of disruption risk and always carefully consider whether an incumbent's competitive advantage is sustainable prior to any investment. If our conclusion from this analysis is that market concerns of disruption risk are overstated, this may present us with an attractive opportunity to invest in a high-quality business at a discount to its intrinsic value.

Our value-based approach does also not preclude us from investing in attractively priced disruptors. There are occasional situations where the upside associated with successful disruption is not being considered or valued by the market. Or we might find an attractive investment in a company that offers a derivative exposure to a disruptive trend. As Mark Twain suggested "during the gold rush, it's a good time to be in the pick and shovel business."

We will continue to monitor disruption risk across our investments carefully to assess what implications there might be for incumbent businesses. We focus on an objective analysis of the market environment and the risks and opportunities for the companies involved. Indeed we currently have a number of investments in businesses where little value is being attributed to the fact that they are a key player in disrupting existing business models, which could create significant future value for shareholders. We will continue to look to take advantage of the range of opportunities presented by the inevitable digital disruption that is currently occurring and will occur into the future.

Newsletter – February 2019



© Auscap Asset Management Limited

Australia

This newsletter contains performance figures and information in relation to the Auscap Long Short Australian Equities Fund ARSN 615 542 213 (Fund) from inception of the Fund. The actual performance for your account will be provided in your monthly statement. Actual performance may differ for investments made in different classes or at different times throughout the year. This newsletter is intended to provide general background information only. It is not a Product Disclosure Statement under the Corporations Act 2001 (Cth), nor does it constitute investment, tax, legal or any other form of advice or recommendation to be relied upon when making an investment or other decision. The content of this document does not constitute an offer or solicitation to subscribe for units in the Fund or an offer to buy or sell any financial product. Past performance is not a reliable indicator of future performance. While all reasonable care has been taken to ensure that the information in this document is complete and correct, no representation or warranty is given as to the accuracy of any of the information provided, including any forecasts. To the maximum extent permitted by law, Auscap Asset Management Limited ACN 158 929 143 AFSL 428014, its related bodies corporate, directors, employees and representatives are not liable and take no responsibility for the accuracy or completeness of this document. No investment in the Fund should be made without fully reviewing the information, the disclosures and the disclaimers contained in the Product Disclosure Statement, a copy of which is available at www.auscapam.com, or any supplement to that document and obtaining investment, legal, tax and accounting advice appropriate to your circumstances. You are receiving this newsletter because we hold personal information about you, namely your contact details. You should view Auscap's Privacy Policy to understand how your personal information will be used and processed. No part of this material may be reproduced or disclosed, in whole or

Hong Kong

This newsletter has not been reviewed or approved by any regulatory authority in Hong Kong. This newsletter does not constitute an offer or invitation to the public in Hong Kong to acquire the units in the Fund. Accordingly, unless permitted by the securities laws of Hong Kong, no person may issue or have in its possession for the purposes of issue, this newsletter or any advertisement, invitation or document relating to the units in the Fund, whether in Hong Kong or elsewhere, which is directed at, or the contents of which are likely to be accessed or read by, the public in Hong Kong other than in relation to the units of the Fund that are intended to be disposed of only to persons outside Hong Kong or only to "professional investors" (as such term is defined in the Securities and Futures Ordinance of Hong Kong (Cap. 571) and the subsidiary legislation made thereunder).

Singapore

This newsletter is being furnished to you on the basis that you are an "institutional investor" (as defined in the Securities and Futures Act (Chapter 289) of Singapore) and on a confidential basis, solely for your information. This newsletter may not be reproduced, disclosed, or distributed to any other person in Singapore. Auscap Asset Management Limited, as the responsible entity and manager for the Fund has not taken any steps to ensure that the capital markets products referred to in this newsletter are suitable for any particular investor, and will not treat recipients as its customers by virtue of their receiving this document.

This newsletter has not been, and will not be, registered as a prospectus with the Monetary Authority of Singapore and this newsletter is not intended to constitute an offering, and is not regulated by any financial supervisory authority pursuant to any legislation in Singapore. The investments or services referred to in this newsletter may not be suitable for you and it is recommended that you consult an independent investment advisor if you are in doubt about such investments or investment services. Nothing in this document constitutes investment, legal, accounting or tax advice or a representation that any investment or strategy is suitable or appropriate to your individual circumstances or otherwise constitutes a personal recommendation to you.

United Kingdom

This newsletter may be distributed in the United Kingdom only to persons who: (i) have professional experience in matters relating to investments in accordance with Article 19 of the Financial Services and Markets Act 2000 (Financial Promotion) Order 2005 (as amended) ("FPO"); or (ii) to whom this document may otherwise be lawfully distributed (all such persons together being referred to as "Relevant Persons"). This newsletter is only directed at, or available to, Relevant Persons and must not be acted on or relied on by persons who are not Relevant Persons. Any investment or investment activity to which this document relates is available only to, and will be engaged in only with, Relevant Persons.

United States

This newsletter may not be distributed in the United States and does not constitute an offer to sell, or a solicitation of an offer to buy, securities in the United States. Any securities described in this newsletter have not been, and will not be, registered under the US Securities Act of 1933 and may not be offered or sold in the United States except in transactions exempt from the registration of the US Securities Act, the US Investment Company Act of 1940 and applicable US state securities laws.

If you do not currently receive the Auscap Newsletter automatically, we invite you to register. To register please go to the website www.auscapam.com and follow the registration link on the home page. Interested investors can download a copy of the PDS at www.auscapam.com/auscap-fund/pds. We welcome any feedback, comments or enquiries. Please direct them to info@auscapam.com.

Auscap Asset Management Limited

ACN 158 929 143 AFSL 428014 Lvl 30, 9 Castlereagh St, Sydney Email: info@auscapam.com Web: www.auscapam.com

Service Providers

Prime Brokerage: Citi Global Markets Administration: Link Fund Solutions Tax & Audit: Ernst & Young Legal: Norton Rose Fulbright