

Auscap Long Short Australian Equities Fund **Newsletter – October 2019**

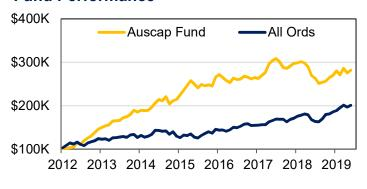
Fund Performance*

Period	Auscap	All Ords
September 2019	2.2%	2.1%
Financial Year To Date	3.8%	2.8%
Since Inception	181.6%	100.9%
Annualised Returns	16.4%	10.8%

Portfolio Commentary

The Fund returned 2.2% net of fees during September 2019. This compares with the All Ordinaries Accumulation Index return of 2.1%. Average gross capital employed by the Fund was 115.9% long and 8.5% short. Average net exposure over the month was 107.4%. Over the month the Fund had on average 28 long positions and 7 short positions. The Fund's biggest stock exposures at month end were spread across the real estate, consumer, financials, communication services and materials sectors.

Fund Performance*



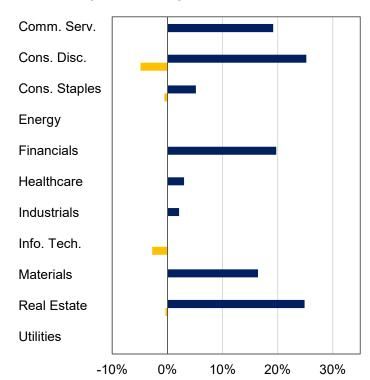
Fund Financial Year Returns*

FY13	19.7%	FY18	12.7%
FY14	46.0%	FY19	(9.2%)
FY15	16.8%	FY20 (YTD)	3.8%
FY16	20.1%	CY19	12.0%
FY17	8.0%		

Fund Exposures

September 2019 Average	% NAV	Positions
Gross Long	115.9%	28
Gross Short	8.5%	7
Gross Total	124.4%	35
Net / Beta Adjusted Net	107.4%	95.1%

Sector Exposure - September 2019



Top 10 Investments[^]

Blackmores	Mineral Resources
CYBG	National Australia Bank
GDI Property Group	Nine Entertainment
JB Hi-Fi	Super Retail Group
Macquarie Group	Unibail-Rodamco-Westfield

^{*} Performance figures are calculated for the lead series net of all fees and expenses assuming the reinvestment of all distributions. Past performance is not a reliable indicator of future performance.
^ Top 10 long investments in alphabetical order as at 30 September 2019.

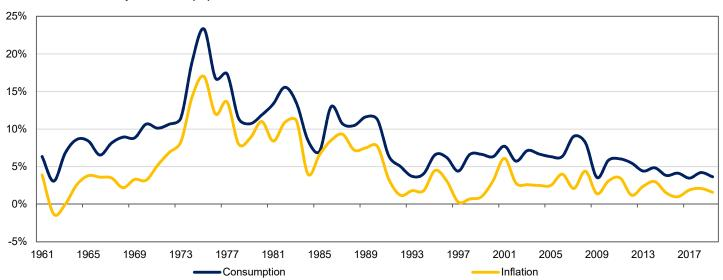


Indicators For Optimism In The Australian Economy

Being objective and rational in the face of consensus bullishness or bearishness is one of the most challenging aspects of investing. The human response to information tends to be quite similar, and we all receive much the same information. We are all reading the same news and exposed to largely homogeneous commentary. As a result the market ebbs and flows between extremes in sentiment far more than is warranted by changes in the underlying economic data. This is where the emotional reflex exaggerates the effect of information that is incrementally positive or negative. Recently there has been an abundance of bearish commentary. In various pockets of the world we have trade wars, Brexit, political instability, social unrest, a technology bubble and climate change issues to work through (to name but a few). Domestically the Reserve Bank of Australia (RBA) has been lowering the cash rate and the discussion has turned to quantitative easing. Many are asking whether this portends bad times ahead. Is Australia finally due a recession? While the future is unknowable, and undoubtedly a domestic recession will occur at some point, there are presently reasons to be optimistic about the outlook for the Australian economy. In this newsletter we outline a few.

Consumption is the largest part of the economy, accounting for circa 57% of Gross Domestic Product (GDP) in FY19. While growth in consumption is weaker than it has been in past decades, this is in large part due to lower inflation. Growth in consumption remains a solid driver of Australia's economic growth, as it has been in the past.

Growth in consumption YoY (%)



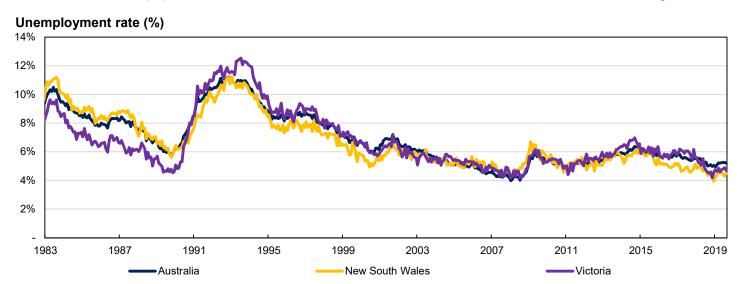
Growing consumption is in part driven by strong population growth, resulting from healthy natural growth and net migration.

Australian population growth (%)



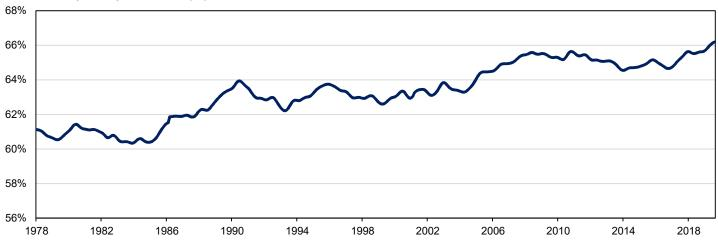


Unemployment also impacts disposable income and hence consumption. While the RBA has recently stated that it is targeting a lower unemployment rate, in historical terms the Australian unemployment rate is low. The unemployment rate in Australia's two most populous states, News South Wales and Victoria, is even lower than the national average.



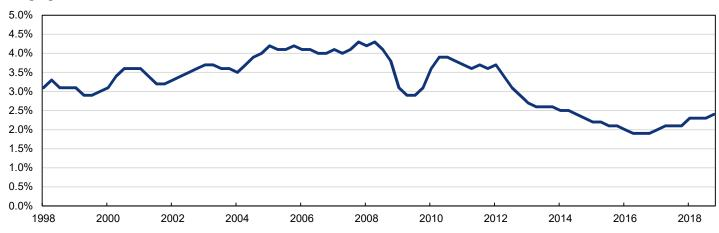
This is encouraging given the fact that the national participation rate is now the highest on record.

Australian participation rate (%)



Wage growth has been improving in recent years.

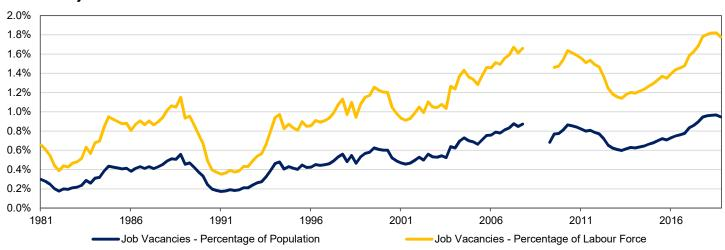
Wage growth





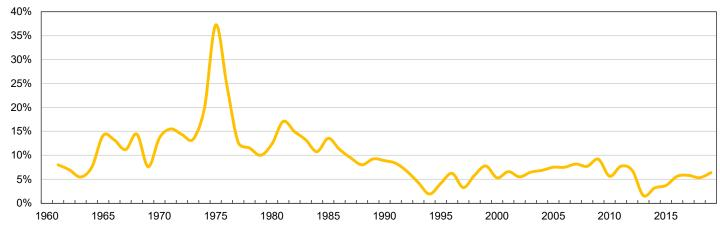
Job vacancies, while softening recently, remain elevated as a percentage of both the population and labour force.

Australian job vacancies



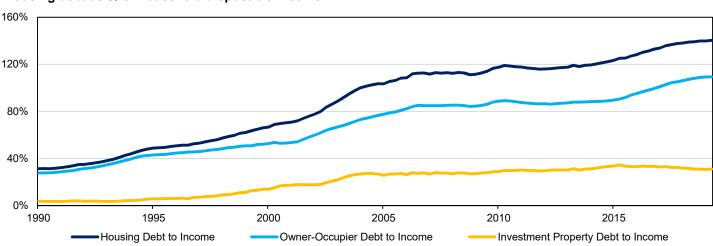
The Federal Government's forecast return to surplus in FY20 has resulted in tax cuts that became effective on 1 July 2019, and should see a continuation of the solid growth in Government expenditure, which is already growing at a healthy rate.

Growth in government spending (YoY)



It is certainly worth acknowledging that household debt levels are elevated, leaving households vulnerable to a significant increase in interest rates.

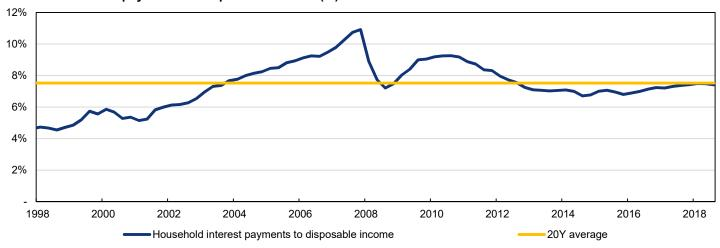
Housing debt as % of household disposable income





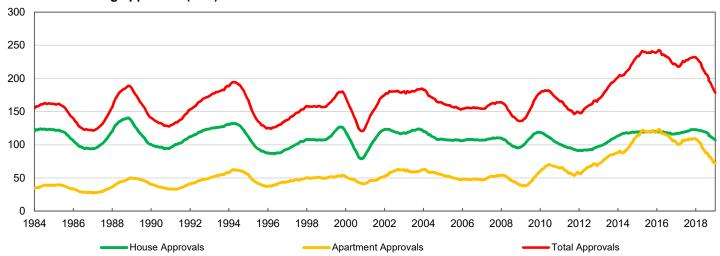
However interest rates have been falling and interest payments as a percentage of disposable income appear manageable given they are below the 20 year average. This data pre-dates the recent RBA rate cuts which should lower the ratio further.

Household interest payments to disposable income (%)



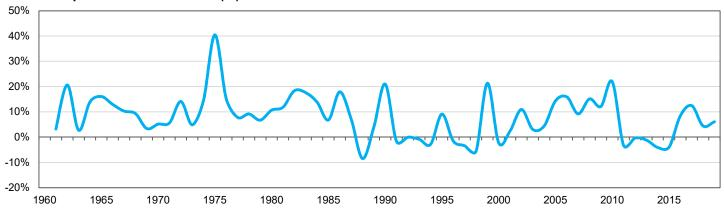
The decline in building approvals is likely to result in residential construction experiencing a slowdown in 2020. This will act as a drag on domestic investment. However national vacancy rates are low, which should result in a rebound thereafter.

Australian building approvals ('000)



And growth in public investment should continue to accelerate given the promises made by the successful parties in the Victorian, New South Wales and Federal elections, on top of what was already a significant future pipeline.

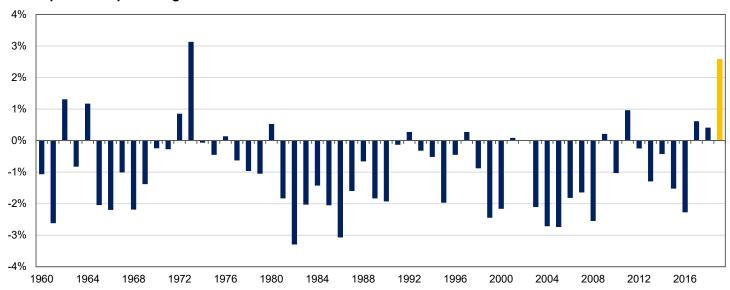
Growth in public investment YoY (%)





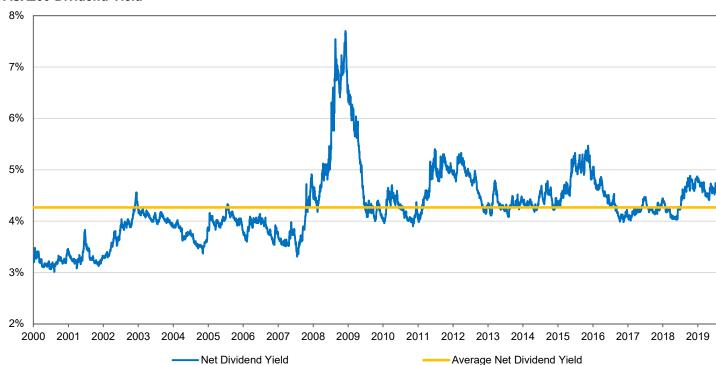
Further, there have been major infrastructure commitments from BHP Group, Rio Tinto, Fortescue Metals Group and Woodside Petroleum that should start to contribute to growth from the final quarter of 2019 or early 2020. The strength of our resources sector has been evident in our terms of trade. In FY19 Australia produced a \$50bn terms of trade surplus. Historically Australia has typically run a terms of trade deficit. This surplus was the second largest as a percentage of GDP in the last 50 years. On the assumption that demand remains strong in the years ahead, this strength could continue and provide a natural tailwind to the domestic economy.

Net exports as a percentage of GDP



Our conclusion is that there continues to be plenty of reasons to be optimistic about the outlook for the Australian economy. As former Federal Treasurer Peter Costello remarked at a Citi investment conference recently, "the objective conditions are not booming but they are not recessionary either". This sentiment does not appear to be aggressively factored into the price of shares. Despite record low interest rates, which is supportive of growth, the dividend yield on the ASX200 is above its long term average.

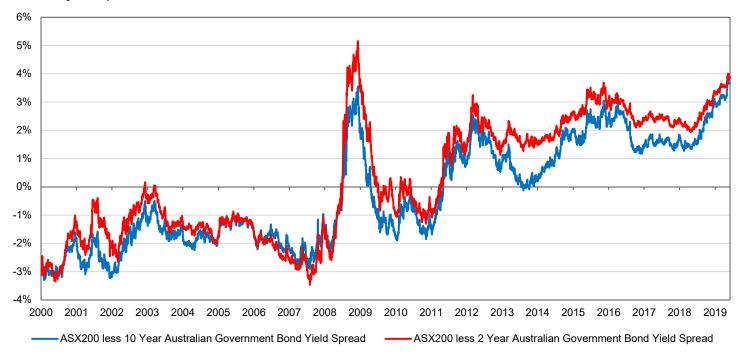
ASX200 Dividend Yield





Further, the implied equity risk premium, if measured as the difference between the yield on equities and the yield on Australian Government bonds, is extremely elevated, suggesting significant relative value in equities over bonds.

ASX200 yield spread to Australian Government bonds



Australia continues to have all of the hallmarks of an economy that should continue to see good long term through-the-cycle growth and prove to be a fertile environment for investment. Dramatic swings in investor sentiment provide opportunities for patient investors to buy into some great companies at attractive prices.



© Auscap Asset Management Limited

Disclaimer

This newsletter contains performance figures and information in relation to the Auscap Long Short Australian Equities Fund ARSN 615 542 213 (Fund) from inception of the Fund. The actual performance for your account will be provided in your monthly statement. Actual performance may differ for investments made in different classes or at different times throughout the year. This newsletter is intended to provide general background information only. It is not a Product Disclosure Statement under the Corporations Act 2001 (Cth), nor does it constitute investment, tax, legal or any other form of advice or recommendation to be relied upon when making an investment or other decision. The content of this document does not constitute an offer or solicitation to subscribe for units in the Fund or an offer to buy or sell any financial product. Past performance is not a reliable indicator of future performance. While all reasonable care has been taken to ensure that the information in this document is complete and correct, no representation or warranty is given as to the accuracy of any of the information provided, including any forecasts. To the maximum extent permitted by law, Auscap Asset Management Limited ACN 158 929 143 AFSL 428014, its related bodies corporate, directors, employees and representatives are not liable and take no responsibility for the accuracy or completeness of this document. No investment in the Fund should be made without fully reviewing the information, the disclosures and the disclaimers contained in the Product Disclosure Statement, a copy of which is available at www.auscapam.com, or any supplement to that document and obtaining investment, legal, tax and accounting advice appropriate to your circumstances. You are receiving this newsletter because we hold personal information about you, namely your contact details. You should view Auscap's Privacy Policy to understand how your personal information will be used and processed. No part of this material may be reproduced or disclosed, in whole or

Hong Kong

This newsletter has not been reviewed or approved by any regulatory authority in Hong Kong. This newsletter does not constitute an offer or invitation to the public in Hong Kong to acquire the units in the Fund. Accordingly, unless permitted by the securities laws of Hong Kong, no person may issue or have in its possession for the purposes of issue, this newsletter or any advertisement, invitation or document relating to the units in the Fund, whether in Hong Kong or elsewhere, which is directed at, or the contents of which are likely to be accessed or read by, the public in Hong Kong other than in relation to the units of the Fund that are intended to be disposed of only to persons outside Hong Kong or only to "professional investors" (as such term is defined in the Securities and Futures Ordinance of Hong Kong (Cap. 571) and the subsidiary legislation made thereunder).

Singapore

This newsletter is being furnished to you on the basis that you are an "institutional investor" (as defined in the Securities and Futures Act (Chapter 289) of Singapore) and on a confidential basis, solely for your information. This newsletter may not be reproduced, disclosed, or distributed to any other person in Singapore. Auscap Asset Management Limited, as the responsible entity and manager for the Fund has not taken any steps to ensure that the capital markets products referred to in this newsletter are suitable for any particular investor, and will not treat recipients as its customers by virtue of their receiving this document.

This newsletter has not been, and will not be, registered as a prospectus with the Monetary Authority of Singapore and this newsletter is not intended to constitute an offering, and is not regulated by any financial supervisory authority pursuant to any legislation in Singapore. The investments or services referred to in this newsletter may not be suitable for you and it is recommended that you consult an independent investment advisor if you are in doubt about such investments or investment services. Nothing in this document constitutes investment, legal, accounting or tax advice or a representation that any investment or strategy is suitable or appropriate to your individual circumstances or otherwise constitutes a personal recommendation to you.

United Kingdom

This newsletter may be distributed in the United Kingdom only to persons who: (i) have professional experience in matters relating to investments in accordance with Article 19 of the Financial Services and Markets Act 2000 (Financial Promotion) Order 2005 (as amended) ("FPO"); or (ii) to whom this document may otherwise be lawfully distributed (all such persons together being referred to as "Relevant Persons"). This newsletter is only directed at, or available to, Relevant Persons and must not be acted on or relied on by persons who are not Relevant Persons. Any investment or investment activity to which this document relates is available only to, and will be engaged in only with, Relevant Persons.

United States

This newsletter may not be distributed in the United States and does not constitute an offer to sell, or a solicitation of an offer to buy, securities in the United States. Any securities described in this newsletter have not been, and will not be, registered under the US Securities Act of 1933 and may not be offered or sold in the United States except in transactions exempt from the registration of the US Securities Act, the US Investment Company Act of 1940 and applicable US state securities laws.

If you do not currently receive the Auscap Newsletter automatically, we invite you to register. To register please go to the website www.auscapam.com and follow the registration link on the home page. Interested investors can download a copy of the PDS at www.auscapam.com/auscap-fund/pds. We welcome any feedback, comments or enquiries. Please direct them to info@auscapam.com.

Auscap Asset Management Limited

ACN 158 929 143 AFSL 428014 Lvl 30, 9 Castlereagh St, Sydney Email: <u>info@auscapam.com</u> Web: <u>www.auscapam.com</u>

Service Providers

Prime Brokerage: Citi Global Markets Administration: Link Fund Solutions Tax & Audit: Ernst & Young Legal: Norton Rose Fulbright